Preparation and purification of Acetanilide



Purpose:

- a) To synthesis acetanilide by reaction of aniline and acetic anhydride.
- b) To purify acetanilide by crystallization method from water
- c) Purity check by melting range

Equipment / Materials and Hazars:

hot plate	beakers(250, 400 mI	L) ice	stirring rod	spatula
Büchner funnel rubber tubing (hose)	aniline acetic anhydride	weighing paper filter paper		digital scales Mel-temp apparatus
10- mL graduated cylinder	large test tube	medicine drop	oper	

Compound	<u>FW</u> (g/mol)	MP (BP)	density	Hazards
Acetanilide	135.17	114 °C		Irritant. Harmful if inhaled/ingested.
Aniline	93.13	(184 °C)	1.022 g/mL	Irritant (eyes/skin). Harmful if inhaled/ingested. Possible carcinogen.
Acetic Anhydride	102.09	(138 °C)	1.082 g/mL	Irritant (eyes/skin). Toxic by inhilation, Flammable (fp 49 °C).

Discussion:

Recrystallization is a widely-used technique to purify a solid mixture. The desired product is isolated from its impurities by differences in solubility. Insoluble impurities and colored impurities can be removed from hot solvent through the use of activated carbon and filtration. Soluble impurities remain in the cold solvent after recrystallization. The desired product should be as soluble as possible in hot solvent and as insoluble as possible in cold solvent. The selection of solvent is, therefore, critical to the successful recrystallization.

Recrystallization is a purification procedure, which requires solubility of the impure solid in a heated solution and crystallization of the solid upon cooling. Clearly, this operation depends upon solute-solvent in traction involving a number of parameters including concentration, polarity of solute and solvent (like dissolves like), etc.

Choice of a solvent or solvent pair for recrystallization experiments generally involves preliminary tests using a small sample and various solvent systems. To determine the proper solvent or solvent system, the following steps are commonly performed.

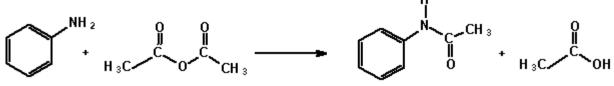
- I) The crude crystals should have low solubility in the chosen solvent at room temperature.
- II) The crude crystals should have high solubility in the chosen solvent when heated to boiling.
- III) The crude crystals should not react with the solvent
- IV) The solvent should boil at temperature below the solid melting point.
- V) The solvent should moderately be volatile so crystals dried readily.
- VI) The solvent should be non-toxic, non-flammable, and inexpensive

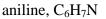
The procedure illustrated in this experiment involve recrystallization, **gravity filtration**, **suction filtration**, **melting** and **mixture melting points**, as well as **calculations of theoretical and percentage yields**.

Gravity-filtration utilizes a "fluted" filter paper in the decolorizing or recrystallization step. In gravity filtration, generally the filtrate is the desired material, which is used further in the experiment.

In **suction filtration**, a Büchner funnel is employed to collect the desired crystals resulting from a reaction or recrystallization attempt. Be sure to "wet the filter paper" with the solvent/solid mixture to be filtered. When performing a suction filtration, it is usually advisable to install a trap between the aspirator and the suction flask. In any case always break the vacuum before turning the water off. In this operation, the filtrate or "mother liquor" may be concentrated to obtain a second crop, etc. (or may be disposed- consult with you instructor).

This experiment involves four functional groups common in organic chemistry. The substrate (reactants) are both liquids and one of the products is solid. The reaction of aniline with acetic anhydride is a transformation in which products, acetanilide and acetic acid, are obtained. A solid product is often desirable since it may be recrystallized and a melting point determined. Solids prepared in this manner serve a derivative, whose melting point may be correlated with known values and thus is a means of identification and serves as a test for homogeneity or purity.





acetic anhydride

acetanilide, C₈H₉NO

acetic acid

Experimental Procedures

Using a medicine dropper, place 0.15 to 0.20 g of aniline (about 10 drops) (d = 1.02 g/ml) in a large tared test tube and determine the weight to the nearest mg. Add 5 ml of distilled water to the test tube and then add 20 drops of acetic anhydride again using a medicine dropper (Fig.1). stir, the mixture using stirring rod for 5 minutes until solid forms.

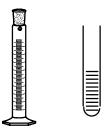
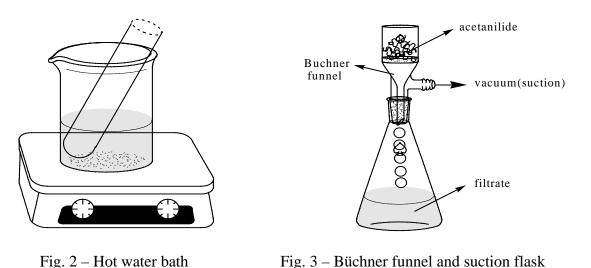
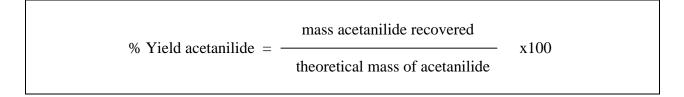


Fig. 1 – 10 mL graduate cylinder and large test tube

The product crystallized in the same test tube. Add 5 ml of water and heat the test tube in a hot water bath (400 mL beaker) (Fig.2) with occasional stirring until the entire solid dissolved. Set the test tube aside to cool for 3-5 minutes and then chill it in an ice bath. When crystallization is complete, collect the product by vacuum filtration using a small Büchner funnel (Fig.3). Allow the sample to dry completely. Weigh the dry product, calculate the percentage yield and determine its melting point. Collect to product in a paper and write your name and submit it to your instructor. The aqueous filtrate may be flushed down the drain.





Note: Submit product to the instructor in a properly labeled container.

Data and Results (Preparation and Purification of Acetanilide)

Date:	Lab Report:		
1. Sample name			
2. Data on the impure sample			
a. Mass of the aniline + test tube + beaker	g		
b. Mass of the aniline + test tube	g		
c. Mass of aniline	g		
d. Mole of aniline	mol		
e. Theoretical moles of Acetanilide	mol		
f. Theoretical mass of acetanilide (show calculation)	g		
3. Data for recrystallized acetanilide			
a. Mass of recrystallized acetanilide + Weighing p	aperg		
b. Mass of recrystallized acetanilide	g		
c. Calculation of percentage recovery (show calculation)			
	%		
d. Melting point of recrystallized acetanilide	°C		
e. Structural formula of the sample recrystallized			

Due before lab begins. Answer in space provided.

1. A hot solution of a particular compound was allowed to cool to room temperature. After waiting a few minutes, it was noticed that the crystallization had not taken place. Discuss two ways to induce crystallization.

2. What properties are necessary and desirable for a solvent in order that it is well suited for recrystallizing a particular organic compound?

3. Assume that 3.0 g of aniline and 4.5 ml of acetic anhydride are used in the preparation of acetanilide. What is the limiting reagent? What is the theoretical yield of acetanilide? What is? the percentage yields if 3.3 g of acetanilide is obtained?

- 4. The solubility of compound A in ethanol is 0.4 g per 100 ml at 0°C and 5.0 g per 100 ml at 75 °C. What is the minimum amount of solvent needed to recrystallize an 8.0 g sample of compound A? How much would be lost in the recrystallization?
- 5. Impure acetanilide was dissolved in hot water. The solution was filtered hot and the beaker of solution was immediately placed in an ice-water bath instead being allowed to cool slowly. What will be the result of cooling the solution in this manner?

Due after completing the lab.

1. During recrystallization, an orange solution of a compound in hot alcohol was treated with activated carbon and then filtered through fluted paper. On cooling, the filtrate gave gray crystals, although the compound was reported to be colorless. Explain why the crystals were gray and describe steps that you would take to obtain a colorless product.

2. The solubility of acetanilide in hot water (5.5 g/100 ml at 100 $^{\circ}$ C) is not very great, and its solubility in cold water (0.53 g/ 100 ml at 0 $^{\circ}$ C) is significant. What would be the maximum theoretical percent recovery from the crystallization of 5.0 g of acetanilide from 100 ml water. (assuming the solution is chilled at 0 $^{\circ}$ C).

3. If your experiment yield of acetanilide is greater than 100%, how could this occur?

4. Describe how would you separate a mixture of acetanilide and sand.

5. Why is fluted paper usually used when doing hot filtration during recrystallization?